





#### **PRODUCT DESCRIPTION**

BrightLine smart light box displays feature swift tool-free installation, durable light-weight frames, embedded LEDs, and exclusive One Planet recycled fabrics with impressive vivid graphics, all conveniently organized in a heavy-duty shipping case. Panel J is sized for versatile display opportunities, as a stand-alone banner, a closing sidewall, or seamlessly connecting to create popular 10ft and 20ft exhibits.

Mix-and-match with other BrightLine panels, or combine with WaveLine and StraightLine displays, to create unique branded environments. TV mounts and counters complete an enhanced experience to really make brands stand out.

#### **KEY FEATURES**

- · Easy tool free assembly
- Lightweight portable construction
- · Magnetic power links
- LED lights encapsulated in frame
- Heavy duty shipping case, molded foam inserts
- · Single- or double-sided
- Vibrant graphics on recycled fabric

#### **DISPLAY CONSTRUCTION**

Aluminum frame with aluminum support poles

| DIMENSIONS     |                               |  |
|----------------|-------------------------------|--|
| Assembled Unit | 40"w x 96"h x 4"d             |  |
| Packed Case    | 46.5"w x 15"h x 8.7"d, 43 lbs |  |
| Shipping Box   | 47"w x 16"h x 10"d, 45 lbs    |  |
| Graphic Size   | 40"w x 96"h                   |  |

| LED LIGHT SPECIFICATIONS |            |  |
|--------------------------|------------|--|
| Power Requirements       | 64 W       |  |
| CCT (Color Temp)         | 6000 K     |  |
| Voltage Input            | 110 / 220V |  |
| Voltage Output           | 24V 4A 96W |  |
| Transformers Included    | 1          |  |

| GRAPHIC MATERIAL  |                     |  |
|---|---------------------|--|
| Graphic Print :<br>Dye sublimated on One Planet, 100% recycled,<br>backlit fabric | Bottles recycled 28 |  |
| Blocker :<br>One Planet light block recycled fabric                               | Bottles recycled    |  |

## GRAPHIC FINISHING Silicone sewn edges


#### **WARRANTY**

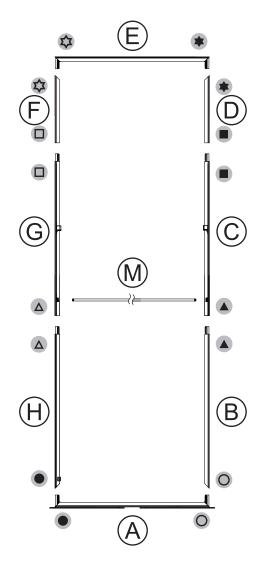
**Limited Warranty Periods** 

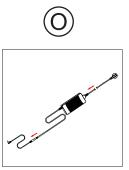
- Frame : Lifetime- Lights : 90 days- Graphics : 30 days



## **PARTS**









## **ASSEMBLY**

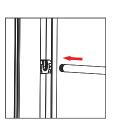
Assemble parts on the floor and stand-up unit when completed.







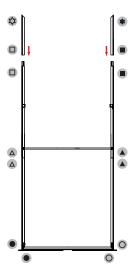




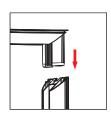


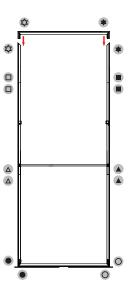
(3)





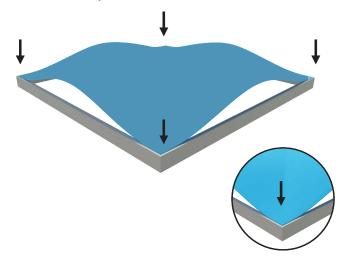
(4)



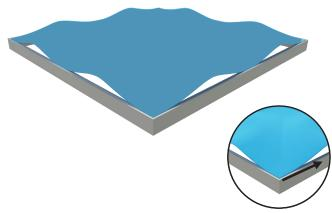



# **BrightLine**<sup>®</sup>

Push the silicone bead into each corner of the frame with your thumb.



Push the siliconebead into the middle of the run and work your way around the perimeter of the frame until all beading is pushed in properly







#### **To Remove Graphic**

Use the pull tab located on the graphic and gently pull the graphic from the frame, going around the perimeter



